SNAP PAC R-SERIES CONTROLLERS

Features

- > Rack-mounted industrial controller with I/O processor included.
- > Two independent 10/100 Mbps Ethernet network interfaces
- Multiple protocol support: TCP/IP, HTTP/HTTPS, EtherNet/IP[™], Modbus TCP, SNMP, SMTP, FTP, and OptoMMP
- > IIoT and developer ready with a RESTful API to securely access data
- One RS-232 port with handshaking, suitable for modem communication using PPP
- > MicroSD card slot for removable data storage
- > Full-featured control and HMI software included with purchase
- > UL approved



The affordable and compact SNAP PAC R-series programmable automation controllers provide powerful, real-time control and communication to meet your industrial control, monitoring, Industrial Internet of Things (IIoT), and data acquisition needs. Part of the Opto 22 SNAP PAC System[™], the R-series PAC is a rack-mounted, industrially hardened unit that can handle multiple tasks involving digital and analog control, serial string handling, communication, and enterprise connectivity.

Used with the included PAC Project Basic software suite (or PAC Project Professional, purchased separately), the Ethernet-based SNAP PAC R-series controller runs control programs written in Opto 22's PAC Control™ software. It can monitor and control a wide range of devices and equipment wired to the I/O on its own rack and to I/O on distributed racks equipped with SNAP PAC EB-series brains or groov RIO edge I/O modules. Alternatively, the R-series controller can be used as a remote I/O unit to another controller, such as a groov EPIC edge programmable industrial controller, a SNAP PAC S-series standalone industrial controller, a SoftPAC™ software-based controller for PC-based control, or even another R-series controller.

SNAP PAC R-series controllers include a RESTful API (representational state transfer application program interface), so you can use the language of your choice to securely access controller tag data and use it for business purposes.

SNAP PAC R-series controllers are well suited in process control, discrete manufacturing, or hybrid industries and applications.

Several models are available:

 SNAP-PAC-R1, SNAP-PAC-R1-FM [OBSOLETE], and SNAP-PAC-R1-B [OBSOLETE] each control a mix of SNAP analog,



SNAP-PAC-R1 controller

digital (both 4-channel and high-density), and serial modules. Full digital functions include high-speed counting; quadrature counting; and pulse, period, and frequency measurement. The -B model is designed to mount on SNAP B-series racks so that older I/O units can be easily upgraded to a newer controller.

• SNAP-PAC-R2 [OBSOLETE] and SNAP-PAC-R2-FM [OBSOLETE] also control a mix of SNAP analog, 4-channel and high-density digital, and serial modules. High-speed digital functions are not included.

Built-in functions and comparisons of the SNAP-PAC-R1 and SNAP-PAC-R2 are shown in the table on page 9.

Part Numbers

Part	Description
SNAP-PAC-R1	Analog/digital/serial rack-mounted controller with two Ethernet ports and high-speed digital functions, RESTful API.
SNAP-PAC-R1-B [OBSOLETE]	Analog/digital/serial rack-mounted controller with two Ethernet ports and high-speed digital functions, RESTful API, for B-series racks.
SNAP-PAC-R1-FM [OBSOLETE]	Analog/digital/serial rack-mounted controller with two Ethernet ports and high-speed digital functions, RESTful API.
SNAP-PAC-R2 [OBSOLETE]	Analog/simple digital/serial rack-mounted controller with two Ethernet ports, RESTful API.
SNAP-PAC-R2-FM [OBSOLETE]	Analog/simple digital/serial rack-mounted controller with two Ethernet ports, RESTful API.



OPTO 22 • 800-321-6786 • 1-951-695-3000 • www.opto22.com • sales@opto22.com

Ethernet Communication

All SNAP PAC R-series controllers communicate over standard 10/100 Mbps Ethernet networks and can be attached to an existing network. The controllers can also be used in an independent control network built with standard, off-the-shelf Ethernet hardware.

SNAP PAC R-series controllers include two 10/100 Mbps Ethernet interfaces for networking to Ethernet hosts and to other I/O units. These interfaces support Auto MDI-X, which means you can use a standard straight-through Ethernet cable; a crossover cable is not needed for direct connection to a PC. The two independent Ethernet ports have separate IP addresses that can be used with PAC Project Professional software to set up redundant network links to safeguard the availability and reliability of an I/O system, or to segment a control system's network from the enterprise LAN.

Supported protocols over Ethernet include EtherNet ™/IP, Modbus®/TCP, SMTP, SNMP, FTP, and OptoMMP.

Serial Communication

SNAP PAC R-series controllers provide an RS-232 serial link to support Point-to-Point Protocol (PPP) modem connections—for creating TCP/IP networks over serial or PSTN (Public Switched Telephone Network) lines—as well as remote serial device communication.

The RS-232 serial interface supports either a modem connection using PPP or general-purpose communication with serial devices, allowing you to send and receive data from a serial device connected directly to the controller. For additional serial interfaces, you can add one or more SNAP serial communication modules on the rack.

NOTE: The R-series controller does not include an RS-485 port and cannot be used to control Opto 22 serial I/O processors, such as the SNAP PAC SB-series brains. Use an S-series controller for serial brains.

I/O Mounting Racks

SNAP PAC R-series controllers must be connected to the appropriate rack to avoid damage to the controller. Both the SNAP-PAC-R1 and R2 are designed to work with SNAP PAC mounting racks, which are available with 4, 8, 12, or 16 positions for Opto 22 SNAP I/O modules. Part numbers are SNAP-PAC-RCK4, SNAP-PAC-RCK8, SNAP-PAC-RCK12, and SNAP-PAC-RCK16.

Ethernet PAC for Legacy I/O Racks

The **SNAP-PAC-R1-B [OBSOLETE]** is a PAC-R1 for use with older SNAP B-series racks (only B-series racks with a B in the part number; not the SNAP-D64RS rack). This PAC provides an upgrade path from legacy brains and rack-mounted controllers such as the SNAP-B3000-ENET or SNAP-UP1-ADS that use B-series racks. See the SNAP B-series Racks data sheet (form 0784) for more information on racks.

The SNAP-PAC-R1-B [OBSOLETE] uses the same firmware and has the same functionality as the SNAP-PAC-R1, except that 4-channel digital modules can be placed only in slots 0-7 due to limitations of the rack.

SNAP I/O

The SNAP PAC R-series controllers support all SNAP I/O modules available on our website. SNAP digital I/O modules contain four input or output points, and SNAP high-density digital modules contain 16 or 32 input or output points. SNAP analog modules contain 2 to 32 points, depending on the module.

Forward Compatibility

SNAP PAC R-series controllers are compatible with newer *groov* EPIC processors and *groov* RIO edge I/O units, which add industrial internet of things (IIoT) data communications and cybersecurity features to your system. Both *groov* EPIC and *groov* RIO can be used as I/O units with an R-series controller. If you already have R-series controllers, you can use them as I/O units with a *groov* EPIC system.

Depending on your application, consider purchasing a *groov* RIO edge I/O module or a *groov* EPIC processor instead of a SNAP PAC R-series controller.

- If you don't need traditional control, groov RIO offers significant security features, thousands of I/O options, built-in IIoT software, and lower cost in a small footprint suited for hazardous industrial areas
- For control, groov EPIC provides system security, better performance, control programming options, built-in IIoT software, and much more.

For more information, see *groov* RIO and the *groov* EPIC system on our website, or contact our pre-sales engineers.

Software

SNAP PAC controllers use Opto 22's **PAC Project** Microsoft[®] Windows[®]-compatible automation software for programming, human-machine-interface (HMI) development, and OPC connectivity.

Two versions of PAC Project are available on our website, www.opto22.com: PAC Project Basic is free to download; PAC Project Professional is available for purchase and download.

- PAC Project Basic includes PAC Control[™] for developing control programs, PAC Display[™] for creating operator interfaces, and PAC Manager[™] configuration software.
- PAC Project Professional adds expanded versions of PAC Control and PAC Display plus a SoftPAC software-based controller for PC-based control, OptoOPCServer[™] software for exchanging data with OPC 2.0-compliant client software applications, and OptoDataLink[™] for exchanging SNAP PAC

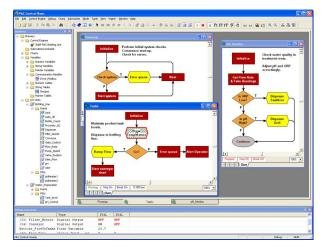


System data with databases (including Microsoft SQL Server, Microsoft Access, and MySQL), text files, and email systems).

You can also purchase PAC Control Professional, PAC Display Professional, SoftPAC, OptoOPCServer, and OptoDataLink separately. For details, see the PAC Project Data Sheet (form 1699).

PAC Control Basic is a graphical, flowchart-based programming tool for machine control and process applications. Using PAC Control, you create, download, and run strategies on a SNAP PAC or *groov* EPIC controller. In addition to flowchart programming with subroutine capability, PAC Control includes a powerful, built-in scripting language based on C and other procedural languages.

PAC Control Professional adds the ability to import legacy OptoControl strategies, support for older *mistic*™ serial I/O units, and




support for the dual independent Ethernet ports on a SNAP PAC controller.

The number of PAC Control flowcharts that can simultaneously run depends on the controller, but the PAC Control strategy can contain a much larger number of flowcharts. The total number of flowcharts is limited only by the memory available for strategy storage.

PAC Display Basic is an intuitive HMI package for building operator interfaces, or *projects*, for communicating with a SNAP PAC controller. PAC Display offers a full-featured HMI including alarming, trending, and a built-in library of 3,000 industrial automation graphics.

PAC Display Professional adds the ability to import projects created in OptoDisplay, part of the legacy Opto 22 FactoryFloor software suite, and using redundant Ethernet communication links on SNAP PAC controllers. PAC Display Professional can also connect to Ethernet-based FactoryFloor controllers running OptoControl strategies.

SoftPAC is a software-based programmable automation controller (PAC) designed for PC-based control. Programmed just like an Opto 22 hardware controller, SoftPAC runs your PAC Control strategy



independently on an embedded or standalone PC. SoftPAC takes advantage of a PC's speed and file capabilities for applications requiring extended file storage, frequent access to files, or math-intensive processes.

OptoOPCServer is a fast, efficient OPC 2.0-compliant server for communicating with many Opto 22 products, including SNAP PAC controllers and I/O units, plus legacy Opto 22 Ethernet-based controllers and I/O. Using OptoOPCServer, you can consolidate data from all these Opto 22 systems into the OPC client software of your choice, such as third-party HMI and data acquisition packages, and custom software applications you create with tools such as Visual C++*.

OptoDataLink is a software application that makes it easy to share data from the SNAP PAC System with commonly used databases, including Microsoft SQL Server, Microsoft Access, and MySQL, as well as text files. The I/O points and strategy variables already created in your PAC Control strategy are automatically available for OptoDataLink to use for data exchange.

PAC Manager is a utility application for assigning IP addresses to SNAP PAC controllers and brains, reading or changing basic controller configuration, and configuring and testing I/O.

Software Availability

PAC Project Basic is included with SNAP PAC controllers and is a free download from the Opto 22 website.

PAC Project Professional is available for purchase on our website. To get it immediately, you can buy and download the software and documentation from the Opto 22 website at www.opto22.com.

You can also separately purchase PAC Control Professional, PAC Display Professional, SoftPAC, OptoOPCServer, and OptoDataLink as needed.



RESTful API

Your SNAP PAC controller's built-in RESTful application program interface (API) lets you exchange data easily using the architecture of the internet and the language of your choice.

You can query PAC Control strategy tags with HTTPS (Basic Auth) using your favorite programming language—PHP, .NET, Node.js,

Python, or others. Tag data from I/O points and controller variables is returned as JSON.

You can set up authentication keys with permissions for either read-only or read-write, as necessary for your application. The RESTful API is included in SNAP PAC firmware R9.5a and PAC Project 9.5 (or higher). See developer.opto22.com for complete information.

SPECIFICATIONS

Specifications continue on the next page.

Specification	SNAP-PAC-R1 (GEN2 Edition)	SNAP-PAC-R1 (Earlier Edition) SNAP-PAC-R1-B ⁶ SNAP-PAC-R1-FM ⁶ SNAP-PAC-R2 ⁶ SNAP-PAC-R2 ⁶		
Processor	528 MHz 32-bit Single-core Arm Cortex [®] -A7	200 MHz 32-bit ColdFire® 5475		
	 Total RAM: 256 MB approx. 64 MB reserved for PAC Control strategy approx. 30 MB reserved for file storage 	 Total RAM: 16 MB approx. 5 MB reserved for PAC Control strategy approx. 2 MB reserved for file storage 		
Memory	Battery-backed RAM: 2 MB (approx.	1 MB available for PAC Control strategy)		
	 Flash: 16 MB approx. 7 MB reserved for PAC Control strategy approx. 1 MB reserved for file storage 	 Flash: 8 MB approx. 3.25 MB reserved for PAC Control strategy approx. 384 KB reserved for file storage 		
Removable storage	MicroSD card slot supports microSD and microSDHC up to 32 GB MicroSDXC cards that have been repartitioned to 32GB or less and reformatted to FAT32	With manufacture dates of November 2008 and newer: Firmware R9.4a or higher and loader R6.1a or higher: microSD card slot supports microSD or microSDHC cards to 32 GB Firmware R8.4 through R9.3e: microSD card slot supports microSD cards up to 2 GB		
Backup battery	Rechargeable (recharges whenever the unit has power):			
	1.5-year power-off data retention	3-year power-off data retention		
	Replacement part number: SNAP-PAC-BATTERY-ML2430 ¹			
Communication	Ethernet: Two independent 10/100 Mbps Ethernet network interfaces (RJ-45 connectors). Each interface has a separate IP address. Connects to host and I/O. Supports Auto MDI-X (crossover cable not needed).			
Communication	RS-232 serial: One RS-232 serial port ² with hardware handshaking. Connects to host (via modem and PPP) or serial device. Cannot connect to serial I/O.			
I/O unit compatibility	SNAP PAC I/O units: SNAP PAC R-series and EB-series I/O units <i>groov</i> RIO edge I/O units <i>groov</i> EPIC I/O units			
Power requirements	5.0-5.2 VDC @ 1.5 A			



Specification	SNAP-PAC-R1 (GEN2 Edition)	SNAP-PAC-R1 (Earlier Edition) SNAP-PAC-R1-B ⁶ SNAP-PAC-R1-FM ⁶ SNAP-PAC-R2 ⁶ SNAP-PAC-R2 ⁶		
Hold-down screw	Torque: Not to exceed 1 in-lb (0.11 N-m)			
Connector screw	Torque: 1.7 in	-lb (0.19 N-m)		
	Operating tempera	Operating temperature: -20 °C to 60 °C		
Environmental	Storage temperature: -40 °C to 85 °C			
	Humidity: 0% to 95% relativ	e humidity, non-condensing		
	PAC Project Basic⁵: Includes programming, HMI, and controller.	d configuration software; included with purchase of		
Software	PAC Project Professional ⁵ : PAC Project Basic features plus OPC DA 2.0-compliant OPC server, database connectivity, OptoControl strategy and OptoDisplay project importing, and support for Ethernet link redundancy or network segmenting.			
	RESTful API³: Use HTTPS to access data (read/write or read-only) from controller tags using your cho programming language. Data returned in JSON. More information at developer.opto22.com.			
Number of charts that can run simultaneously	32	16		
Agency approvals and certifications	All models: DFARS, CE, RoHS, UKCA All models except -FM models: UL, ATEX			
Warranty	30 months from date of manufacture			
Other features	 Multiple protocol support including TCP/IP, HTTP/HTTPS, FTP, EtherNet/IP, Modbus/TCP, SNMP v2.0c, OptoMMP™, and SMTP Built-in I/O processor handles up to 16 digital⁴, analog, and serial I/O modules on the same rack Real-time clock FTP server/client with file system (in RAM and in removable storage) Scratch Pad area for peer-to-peer communication Configurable link redundancy or segmented networking for I/O-controller subnetting (when using PAC Project Professional) 			

¹ Models manufactured before July 1, 2007 have a user-replaceable 3-volt CR2032 Lithium battery (typical service life with power off: 5 years).



² Connecting to a serial device requires configuration in PAC Manager; PAC Control handles communication.

³ Requires firmware R9.5a or higher.

⁴ SNAP-PAC-R1s with serial numbers lower than 600,000, and all SNAP-PAC-R1-Bs, are limited to eight 4-channel digital modules per rack; remaining eight can be analog, serial, and high-density digital modules.

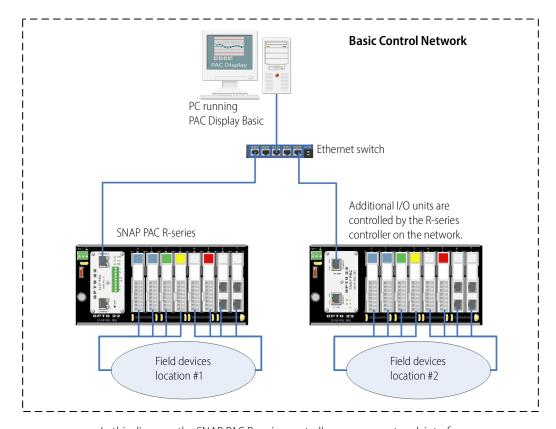
⁵ For the SNAP-PAC-R1 (GEN2 edition), use PAC Project R10.0 or higher.

⁶ OBSOLETE product, please contact Pre-Sales Engineering for more information.

SYSTEM ARCHITECTURE

For the network shown in this diagram, either PAC Project Professional or PAC Project Basic can be used.

SNAP PAC R-series Controller in Basic Network Configuration



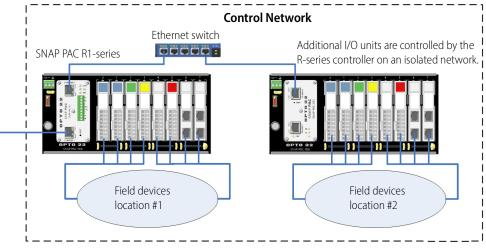
In this diagram, the SNAP PAC R-series controller uses one network interface to communicate with host computers and control I/O. The controller controls I/O on its own rack and on other Ethernet-based I/O units.



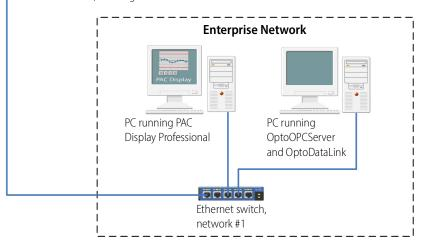
SYSTEM ARCHITECTURE (CONTINUED)

The network shown in this diagram requires PAC Control Professional, PAC Display Professional, and OptoDataLink.

SNAP PAC R-series Controller Isolating Ethernet Networks into Zones



SNAP PAC R-series controller communicates with host computers through one network interface, controls I/O directly on the rack, and controls I/O through the other Ethernet interface, isolating trusted and untrusted networks into zones.



This diagram shows two SNAP PAC I/O units connected together over an Ethernet network and controlled by a SNAP PAC R-series controller running a PAC Control strategy.

The controller is also connected to a larger, separate enterprise Ethernet network to provide data to PCs running

Opto 22's PAC Display HMI software, OptoOPCServer, and OptoDataLink.

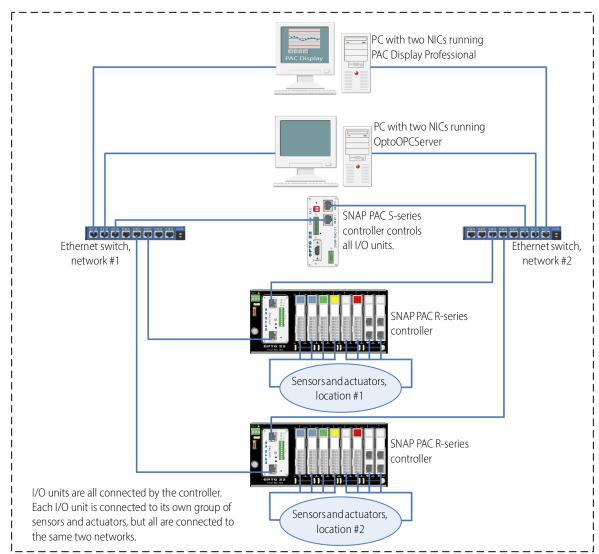
Sitting between the two networks, the SNAP PAC R-series controller isolates I/O and control traffic on the trusted network from the untrusted enterprise network, and vice versa.



SYSTEM ARCHITECTURE (CONTINUED)

SNAP PAC R-series Controller in Redundant Network Configuration

Opto 22 Redundant Network



This diagram shows two SNAP PAC R-Series controllers functioning as I/O unit brains connected to two separate Ethernet networks.

This configuration addresses the concern that an Ethernet network may fail or need maintenance, leaving the PC running OptoOPCServer and OptoDataLink, the PC running

PAC Display, the controller, and the I/O units unable to communicate.

In this configuration, if one network goes down, devices can still communicate because the SNAP PAC R-series controllers and the SNAP PAC S-series controllers both have two network interfaces, and each PC in this system has two network interface cards



SNAP PAC R-SERIES COMPARISON CHART

The following table compares SNAP PAC R-series controllers with firmware 9.4 or newer.

	FEATURE	SNAP-PAC-R1	SNAP-PAC-R1-FM [OBSOLETE] SNAP-PAC-R2 [OBSOLETE] SNAP-PAC-R2-FM [OBSOLETE]	SNAP-PAC-R1-B [OBSOLETE]
UL approval		•	• • •	•
	Input latching	•	• • •	•
	On/off status	•	• • •	•
	Watchdog timer	•	• • •	•
	High-speed counting (up to 20 kHz) ¹	•	•	•
Digital I/O	Quadrature counting ²	•	•	•
point	On-pulse and off-pulse measurement 1,3	•	•	•
features	Frequency and Period measurement 1,3	•	•	•
	TPO (time-proportional output) ³	•	• • •	•
	Digital totalizing ^{1,3}	•	• • •	•
	Pulse generation (N pulses, continuous square wave, on-pulse, and off-pulse) ³	•	• • •	•
	Thermocouple linearization (32-bit floating point for linearized values)	•	• • •	•
	Minimum/maximum values	•	• • •	•
	Offset and gain	•	• • •	•
	Scaling	•	• • •	•
Analog I/O point	TPO (time-proportional output) ⁴	•	• • •	•
features	Output clamping	•	• • •	•
	Filter weight	•	• • •	•
	Watchdog timer	•	• • •	•
	Analog totalizing ³	•	• • •	•
	Ramping ³	•	• • •	•
High-density digital (HDD) modules (inputs and outputs)		•	• • •	•
Serial communication modules		•	• • •	•
PID logic (maximum 96 PID loops per controller)		•	• • •	•
Works with PA	Works with PAC Project software		• • •	•
Runs PAC Control strategies		•	• • •	•
Ethernet network (two independent network interfaces)		•	• • •	•
Security for Ethernet network (IP filtering, port access)		•	• • •	•



FEATURE	SNAP-PAC-R1	SNAP-PAC-R1-FM [0BSOLETE] SNAP-PAC-R2 [0BSOLETE] SNAP-PAC-R2-FM	SNAP-PAC-R1-B [0BSOLETE]
OPC driver support	•	• • •	•
Modbus/TCP (slave)	•	• • •	•
EtherNet/IP for communication with Allen-Bradley RSLogix PLCs	•	• • •	•
REST API (requires firmware R9.5a or higher)	•	• • •	•
HTTP/HTTPS (requires firmware R9.5a or higher)	•	• • •	•
OptoMMP memory-mapped protocol	•	• • •	•
SNMP (network management of I/O & variables)	•	• • •	•
PPP (dial-up and radio modems)	•	• • •	•
FTP server and client	•	• • •	•
Email (SMTP client)	•	• • •	•
UDP Streaming of I/O data to host	•	• • •	•
Serial port (RS-232)	•	• • •	•
Scratch Pad area—bits, floats, integers, strings	•	• • •	•
Digital events, alarm events, serial events	•	• • •	•
Event messages	•	• • •	•
Data logging in the controller	•	• • •	•
I/O point data mirroring and memory map copying	•	• • •	•
Realtime clock (RTC)	•	• • •	•
Mounting rack		SNAP PAC racks	B-series
Number of modules per mounting rack		4, 8, 12, or 16	4, 8, 12, 16
Module types and maximum numbers allowed per I/O unit (with largest rack)	16	digital (any type) 16 analog 8 serial	8 4-ch digital, 8 serial, 16 analog or HDD

¹ 4-channel digital modules only; not available on high-density digital modules



 $^{^2\,\}mbox{Requires}$ a SNAP quadrature input module (SNAP-IDC5Q)

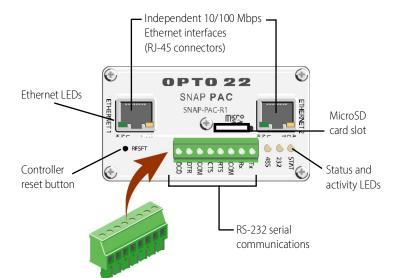
³ Requires PAC Control Professional 8.2 or newer, or PAC Control Basic 9.0 or newer

⁴ Requires a SNAP analog TPO module (SNAP-AOD-29)

CONNECTORS AND INDICATORS

The following information applies to all SNAP PAC R-series controllers.

NOTE: The microSD card slot is included in R-series PACs manufactured in November 2008 and later. PACs manufactured before November 2008 do not have this feature.



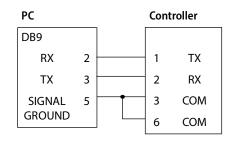
RS-232 Port (Port 0)

Pin	Description
1	TX
2	RX
3	COM
4	RTS
5	CTS
6	COM
7	DTR
8	DCD

Status and Activity LEDs

Indicator	Description
ACT	Ethernet network activity
LNK	Link established with Ethernet network
STAT	Startup status, control program operational status, MicroSD card access
232	RS-232 serial activity

RS-232 Serial Cable Wiring*



^{*} Minimum requirements for wiring an RS-232 serial cable to connect to a PC. If you want to connect the controller to a modem, see the SNAP PAC R-Series Controllers User's Guide (form 1595), for all eight pin connections.



DIMENSIONS

This diagram applies to all R-series PACs.

